Pulmonary Rehabilitation Audit Posults

Audit Results

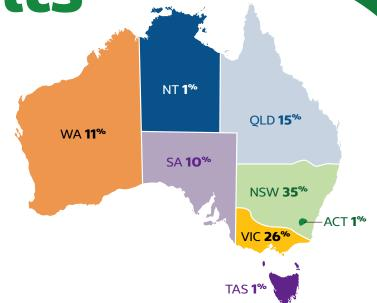
2022



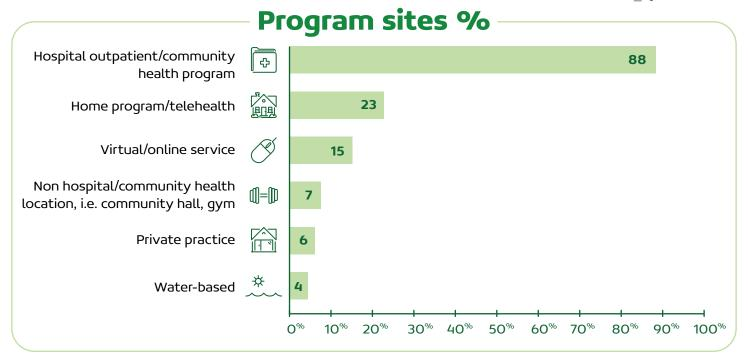
323 Programs on the Lung Foundation Australia Service Directory



526 Pulmonary Rehabilitation Network Members



Foundation Australia



Type of health professionals involved in programs

(Services selected all options that applied)

87 %	Physiotherapist	42%	Dietitian	33 %	Other
62 %	Nurse	41%	Occupational Therapist	16 %	Psychologist
51 %	Allied Health Assistant	33 %	Exercise Physiologist	3%	Fitness Instructor/ Personal Trainer



Staff to patient ratio .

43 %	19 %	10 %	7%	4%	4%	2%	2%	2 %	2 %	1%	1%	1%
1:4	1:5	1:8	2:8	1:10	2:10	1:3	1:6	2:4	2:12	1:7	3:10	3:15

Referral types accepted

(Services selected all options that applied)



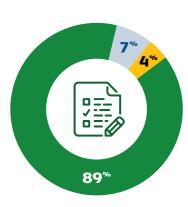
GP



Specialist



Self-referral



Conditions accepted

- All conditions accepted
- All conditions except Lung Cancer
- Other specific criteria



69% of services

supported patients who have been in hospital due to COVID

COVID



59% of programs

supported patients with long COVID



Education

Do you offer any patient education as part of your service?



80% Yes



✓ 20% No/other

Types of education programs offered



Physical exercise



The role and correct use of medications



Information on diseases (e.g. what the lungs do)



Nutrition / healthy eating



Coping with chronic lung disease and management of depression, anxiety and panic attacks



Other

Find out more

1800 654 301 | lungfoundation.com.au



